

Caution: Federal (USA) law restricts this device to sale by or on the order of a licensed physician or properly licensed practitioner.

BEFORE USING PRODUCT, READ THE FOLLOWING INFORMATION THOROUGHLY.

## 1. DEVICE DESCRIPTION

JUVÉDERM® Ultra Plus injectable gel is a sterile, biodegradable, non-pyrogenic, viscoelastic, clear, colorless, homogeneous gel implant. JUVÉDERM® Ultra Plus injectable gel consists of crosslinked hyaluronic acid (HA) produced by *Streptococcus* species of bacteria, formulated to a concentration of 24 mg/mL and suspended in a physiologic buffer.

## 2. INTENDED USE/INDICATIONS

JUVÉDERM® Ultra Plus injectable gel is indicated for injection into the mid to deep dermis for correction of moderate to severe facial wrinkles and folds (such as nasolabial folds).

## 3. CONTRAINDICATIONS

- JUVÉDERM® Ultra Plus injectable gel is contraindicated for patients with severe allergies manifested by a history of anaphylaxis or history or presence of multiple severe allergies.
- JUVÉDERM® Ultra Plus injectable gel contains trace amounts of Gram-positive bacterial proteins and is contraindicated for patients with a history of allergies to such material.

## 4. WARNINGS

- JUVÉDERM® Ultra Plus injectable gel must not be injected into blood vessels. Introduction of JUVÉDERM® Ultra Plus injectable gel into the vasculature may lead to embolization, occlusion of the vessels, ischemia, or infarction. Take extra care when injecting soft tissue fillers, for example, after insertion of the needle, and just before injection, the plunger rod can be withdrawn slightly to aspirate and verify the needle is not intravascular, inject the product slowly and apply the least amount of pressure necessary. Rare but serious adverse events associated with the intravascular injection of soft tissue fillers in the face have been reported and include temporary or permanent vision impairment, blindness, cerebral ischemia or cerebral hemorrhage, leading to stroke, skin necrosis, and damage to underlying facial structures. Immediately stop the injection if a patient exhibits any of the following symptoms, including changes in vision, signs of a stroke, blanching of the skin, or unusual pain during or shortly after the procedure. Patients should receive prompt medical attention and possibly evaluation by an appropriate health care practitioner specialist should an intravascular injection occur (see Health Care Professional Instructions #10).
- Use of JUVÉDERM® Ultra Plus injectable gel at specific sites in which an active inflammatory process (skin eruptions such as cysts, pimples, rashes, or hives) or infection is present should be deferred until the underlying process has been controlled.

 Injection procedure reaction to JUVÉDERM® Ultra Plus injectable gel has been observed as consisting mainly of short-term inflammatory symptoms starting early after treatment and with less than 7 days' duration. Refer to the ADVERSE EVENTS section for details.

#### 5. PRECAUTIONS

- JUVÉDERM® Ultra Plus injectable gel is packaged for single-patient use. Do not resterilize. Do not use if package is opened or damaged.
- In order to minimize the risks of potential complications, this product should only be used by health care practitioners who have appropriate training, experience, and who are knowledgeable about the anatomy at and around the site of injection.
- Health care professionals are encouraged to discuss all potential risks of soft tissue injection with their patients prior to treatment and ensure that patients are aware of signs and symptoms of potential complications.
- Based on preclinical studies, patients should be limited to 20 mL of any JUVÉDERM® injectable gel per 60 kg (130 lbs) body mass per year. The safety of injecting greater amounts has not been established.
- The safety and effectiveness of JUVÉDERM® Ultra Plus injectable gel for the treatment of anatomic regions other than facial wrinkles and folds (eg, lips) have not been established in controlled clinical studies.
- As with all transcutaneous procedures, JUVÉDERM® Ultra Plus injectable gel implantation carries a risk of infection.
- Standard precautions associated with injectable materials should be followed.
- JUVÉDERM® Ultra Plus is designed to be used as supplied. Modification or use of the product outside the Directions for Use may adversely impact the sterility, homogeneity, and performance of the product, and it can therefore no longer be assured.
- The safety of JUVÉDERM® Ultra Plus injectable gel for use during pregnancy, in breastfeeding females, or in patients under 18 years has not been established.
- The safety of JUVÉDERM® Ultra Plus injectable gel in patients with known susceptibility to keloid formation, hypertrophic scarring, and pigmentation disorders has not been studied.
- JUVÉDERM® Ultra Plus injectable gel should be used with caution in patients on immunosuppressive therapy.
- Patients who are using substances that can prolong bleeding (such as aspirin, nonsteroidal anti-inflammatory drugs, and warfarin) may, as with any injection, experience increased bruising or bleeding at injection sites.
- After use, treatment syringes and needles may be potential biohazards. Handle and dispose of these items in accordance with accepted medical practice and applicable local, state, and federal requirements.
- JUVÉDERM® Ultra Plus injectable gel is a clear, colorless gel without visible particulates. In the event that the content of a syringe shows signs of separation and/or appears cloudy, do not use the syringe; notify Allergan Product Support at 1-877-345-5372.

- If laser treatment, chemical peeling, or any other procedure based on active dermal response is considered after treatment with JUVÉDERM® Ultra Plus injectable gel, there is a possible risk of eliciting an inflammatory reaction at the implant site. This also applies if JUVÉDERM® Ultra Plus injectable gel is administered before the skin has healed completely after such a procedure.
- Failure to comply with the needle attachment instructions could result in needle disengagement and/or product leakage at the LUER-LOK® and needle hub connection.

#### 6. ADVERSE EVENTS

# A. Clinical Evaluation of JUVÉDERM® Ultra Plus injectable gel

In a randomized, controlled clinical trial to evaluate safety and effectiveness, 144 subjects were injected with JUVÉDERM® Ultra Plus injectable gel in one nasolabial fold (NLF) and ZYPLAST® dermal filler in the contralateral NLF. Preprinted diary forms were used by subjects to record specific signs and symptoms experienced during each of the first 14 days (Day 0 through Day 13) after initial and touch-up treatments. Subjects were instructed to rate each common treatment response listed on the diary as "Mild," "Moderate," "Severe," or "None." Injection site responses reported by > 5% of subjects in either treatment group are summarized in Tables 1 and 2.

Table 1. Injection Site Responses by Maximum Severity Occurring in > 5% of Treated Subjects (Number/% of Subject NLFs)

Injection Site	TOTALS		JUVÉDERM® Ultra Plus (Na = 144 NLFs)			ZYPLAST® (Na = 144 NLFs)		
Responses	JUVÉDERM® Ultra Plus n° %	ZYPLAST n <sup>c</sup> %	Mild n° %	Modb nc %	Severe nº %	Mild n <sup>c</sup> %	Modb nc %	Severe nº %
Redness	129	128	61	61	7	71	42	15
	90%	89%	42%	42%	5%	49%	29%	10%
Pain/	129	123	68	46	15	86	32	5
Tenderness	90%	85%	47%	32%	10%	60%	22%	3%
Firmness	127	122	59	53	15	62	51	9
	88%	85%	41%	37%	10%	43%	35%	6%
Swelling	124	121	61	50	13	71	41	9
	86%	84%	42%	35%	9%	49%	28%	6%
Lumps/Bumps	120	113	57	53	10	66	40	7
	83%	78%	40%	37%	7%	46%	28%	5%
Bruising	87	69	47	33	7	38	25	6
	60%	48%	33%	23%	5%	26%	17%	4%
Itching	49	51	38	9	2	39	9	3
	34%	35%	26%	6%	1%	27%	6%	2%
Discoloration	49	43	29	15	5	31	9	3
	34%	30%	20%	10%	3%	22%	6%	2%

<sup>&</sup>lt;sup>a</sup> Number of subject NLFs treated with the respective device

Table 2. Duration of Injection Site Responses Occurring in > 5% of Treated Subjects (Number/% of Subject NLFs)

(Number/ // of Subject NET s)								
Injection Site Responses	JUVÉDERM® Ultra Plus (Nª = 144 NLFs) n <sup>b</sup> %				ZYPLAST® (N <sup>a</sup> = 144 NLFs) n <sup>b</sup> %			
Duration <sup>c</sup>	≤3	4-7	8-14	> 14	≤3	4-7	8-14	> 14
	Days	Days	Days	Days	Days	Days	Days	Days
Redness	56	43	10	20	53	37	13	25
	39%	30%	7%	14%	37%	26%	9%	17%
Pain/	59	37	25	8	55	44	17	7
Tenderness	41%	26%	17%	6%	38%	31%	12%	5%
Firmness	24	29	18	56	28	26	16	52
	17%	20%	13%	39%	19%	18%	11%	36%
Swelling	31	49	21	23	53	47	13	8
	22%	34%	15%	16%	37%	33%	9%	6%
Lumps/Bumps	32	24	19	45	15	26	14	58
	22%	17%	13%	31%	10%	18%	10%	40%
Bruising	25	31	22	9	26	29	11	3
	17%	22%	15%	6%	18%	20%	8%	2%
Itching	32	9	6	2	24	18	6	3
	22%	6%	4%	1%	17%	13%	4%	2%
Discoloration	22	11	4	12	27	5	5	6
	15%	8%	3%	8%	19%	3%	3%	4%

a Number of subject NLFs treated with the respective device

Local injection site responses were recorded in subjects' diaries one or more times for 98% of JUVÉDERM® Ultra Plus injectable gel treated NLFs and 97% of ZYPLAST® dermal filler treated NLFs. Subjects' scores for both products were predominantly Mild or Moderate in intensity, and their duration was short lasting (7 days or less). JUVÉDERM® Ultra Plus injectable gel injection site responses reported by greater than 1% of subjects and not noted in the above tables were skin tingling and peeling. No clinically meaningful differences in the safety profiles of JUVÉDERM® Ultra Plus injectable gel and ZYPLAST® dermal filler were found during the study.

## **B.** Other Safety Data

#### Other Clinical Studies

In 2 additional randomized US clinical studies of other JUVÉDERM® injectable gel formulations with a total of 295 subjects, the safety profile was similar to that described above for JUVÉDERM® Ultra Plus injectable gel.

## **Postmarket Surveillance**

The following adverse events were received from postmarket surveillance for JUVÉDERM® Ultra and Ultra Plus, with and without lidocaine, with a frequency of 5 events or more and were not observed in the clinical study; this includes reports received globally from all sources including scientific journals and voluntary reports. All adverse events obtained through postmarket surveillance are listed in order of number of reports received: lack or loss of correction, inflammatory reaction, allergic reaction, infection, migration, paresthesia, vascular occlusion, necrosis, abscess, flu-like symptoms, headache, malaise, vision abnormalities, scarring, nausea, drainage, dyspnea, beading, syncope, dizziness, anxiety, deeper wrinkle, and granuloma.

In many cases, the symptoms resolved without any treatment. Reported treatments have included: antibiotics, steroids, steroidal creams, hyaluronidase, anti-inflammatories, anti-histamines, needle aspiration and drainage, ultrasound therapy, analgesics, anti-viral, excision, eye drops, hyperbaric oxygen, laser resurfacing, tissue debridement, surgical scar revision, ice, massage, and warm compress.

Vascular occlusion of vessels resulting in necrosis and vision abnormalities have been reported following injection of JUVÉDERM® products, with and without lidocaine, with a time to onset ranging from immediate to within one week following injection. These reported events likely resulted from inadvertent arterial injection. In many of these cases, the product was injected into the highly vascularized areas of the glabella, nose, and periorbital area, which are outside the device indications for use (see WARNINGS section). Reported treatments include: anticoagulants, epinephrine, aspirin, hyaluronidase, steroid treatment, eye drops, hyperbaric oxygen, and surgery. Outcomes have ranged from completely resolved to ongoing at the time of last contact.

Adverse reactions should be reported to Allergan Product Surveillance Department at 1-877-345-5372.

b Mod = Moderate

<sup>&</sup>lt;sup>c</sup> Number of subject NLFs with each specific injection site response

<sup>&</sup>lt;sup>b</sup> Number of subject NLFs with each specific injection site response by maximum duration

<sup>&</sup>lt;sup>c</sup> Duration refers to number of days from symptom onset until resolution, irrespective of date of implantation

#### 7. PIVOTAL CLINICAL STUDY

#### A. Pivotal Study Design

A prospective, double-blind, randomized, within-subject controlled, multicenter pivotal clinical study was conducted to evaluate the safety and effectiveness of JUVÉDERM® Ultra Plus injectable gel in the treatment of moderate to severe wrinkles. Subjects underwent treatment with JUVÉDERM® Ultra Plus injectable gel in one NLF and the control implant (ZYPLAST® dermal filler bovine collagen) in the opposite NLF.

Up to 3 bilateral treatments (initial treatment and up to 2 touch-up treatments), approximately 2 weeks apart, were allowed. At 2 and 4 weeks after each treatment, the Independent Expert Reviewer (IER) assessed the level of correction achieved. If correction was less than optimal after the first or second treatment, the Investigator re-treated the under-corrected NLFs using the same respective treatment materials as in the initial treatment. The IER and the subject remained masked to the randomized treatment assignment. Routine follow-up visits for safety and effectiveness occurred at Days 3 and 7 and Week 2 after each treatment, and at 4, 8, 12, 16, 20, and 24 weeks after the last treatment. Standardized facial photography was performed for documentation purposes. The Investigator and the IER independently evaluated the severity of the subject's NLFs using a validated 5-point (range 0 to 4) photographic NLF severity scale. The subject made independent selfassessments of NLF severity using a non-photographic 5-point grading scale.

## **B. Study Endpoints**

The primary effectiveness endpoint for the study was the IER's NLF severity score over the post-treatment follow-up period. Effectiveness of device treatment was demonstrated by a lowering of the NLF severity score. Additional analyses included the subject's and the Investigator's live NLF severity assessments.

## C. Subject Demographics

A total of 146 subjects (26 to 74 years of age) were randomized and treated, and 140 (96%) completed the 6-month follow-up period. Prior to enrollment, 80 (55%) had previous experience with other facial dermal treatments (eg, alpha-hydroxy agents, neurotoxins, microdermabrasion, or retinoic acid). Subject demographics and pretreatment characteristics of the JUVÉDERM® Ultra Plus injectable gel effectiveness population are presented in Table 3.

Table 3. Demographics and Pretreatment Characteristics of the Effectiveness Population (Number/% of Subjects)

N = 146

Gender (Number/%)						
Female	132	90%				
Male	14	10%				
Ethnicity (Number/%)						
Caucasian	107	73%				
African American	17	12%				
Hispanic	20	14%				
Asian	0	0%				
Other	2	1%				
Fitzpatrick Skin Phototype (Number/%)						
I	8	5%				
II	34	23%				
III	51	35%				
IV	31	21%				
V	18	12%				
VI	4	3%				
Mean Baseline NLF Severity Score <sup>a</sup>						
JUVÉDERM® Ultra Plus NLF	2.6					
ZYPLAST® NLF	2.6					

<sup>&</sup>lt;sup>a</sup>NLF severity was ranked on a 5-point scale from None (0) to Extreme (4)

#### D. Effectiveness Results

The primary effectiveness results for JUVÉDERM® Ultra Plus injectable gel based on the IER's assessment of NLF severity are presented in Table 4.

Table 4. Effectiveness Summary Independent Expert Reviewer's NLF Severity Scores

			M <sup>®</sup> Ultra Plus 146 NLFs)	Control <sup>b</sup> (N <sup>a</sup> = 146 NLFs)		
	<b>n</b> <sup>c</sup>	NLF Severity <sup>d</sup>	Improvement Since Baseline <sup>d</sup>	NLF Severity <sup>d</sup>	Improvement Since Baseline <sup>d</sup>	
Baseline	146	2.6	_	2.6	_	
Week 2	143	0.5	2.1	0.7	1.9	
Week 12	129	0.9	1.6	1.7	0.9	
Week 24	139	1.2	1.4	2.2	0.4	

<sup>&</sup>lt;sup>a</sup> Number of subject NLFs treated with the respective device

b A commercially available injectable bovine collagen implant

Number of subject NLFs with data at baseline and the specified time point

d Mean score

Throughout the 24-week study period, JUVÉDERM® Ultra Plus injectable gel provided a clinically and statistically significant improvement in NLF severity. Clinical superiority was achieved at Week 24 for JUVÉDERM® Ultra Plus injectable gel over ZYPLAST® dermal filler with mean NLF severity of 1.2 and 2.2, respectively (*P* < .0001). Additionally, subject assessments for product preference overwhelmingly favored JUVÉDERM® Ultra Plus injectable gel: 84% preferred the JUVÉDERM® Ultra Plus injectable gel treated NLF over the ZYPLAST® dermal filler treated NLF.

## 8. ADDITIONAL CLINICAL INFORMATION

#### A. Extended Follow-up Prior to Repeat Treatment

Of the 146 randomized and treated subjects, more than three-quarters (76%, 111/146) returned after completion of their 24-week follow-up in the pivotal study for complimentary repeat treatment. Demographics for the subjects receiving repeat treatment were similar to those in the overall study. The majority of subjects were Caucasian and female with a median age of 47 years. More than one-third of subjects were of Fitzpatrick Skin Phototypes IV, V, or VI.

Subjects returned for repeat treatment at their (or their Investigator's) convenience after completion of the 24-week study. The average time elapsed between last initial treatment and repeat treatment was approximately 9 months. A statistical analysis demonstrated that those subjects who returned for repeat treatment at a later time point were representative of the pivotal study subjects overall. There were no significant differences between these stratified groups in terms of NLF severity at baseline or at the 24-week follow-up visit, or overall initial volume injected. Before repeat treatment, live assessments of wrinkle severity were made by the Investigator and the subject. The extended follow-up effectiveness results for JUVÉDERM® Ultra Plus injectable gel based on the Investigator's assessment of NLF severity are presented in Table 5.

Table 5. Extended Follow-up Prior to Repeat Treatment
Effectiveness Summary
Investigator's NLF Severity Scores

		JUVÉDERM® Ultra Plus (N = 111 NLFs)			
	<b>n</b> b	NLF Severity <sup>c</sup>	Improvement Since Baseline <sup>c</sup>	<i>P</i> value	
Baseline <sup>a</sup>	111	2.6	-	N/A	
Follow-up Week 24 <sup>a</sup> (Month 6)	110	1.1	1.5	< .0001	
Follow-up Weeks 25-36 (Months 6-9)	64	1.1	1.5	< .0001	
Follow-up Weeks 37-48 (Months 9-12)	24	1.4	1.2	< .0001	
Follow-up Weeks > 48 (> 1 year)	23	1.6	1.1	< .0001	

<sup>&</sup>lt;sup>a</sup>Data collected during pivotal study

All subjects returning for repeat treatment were stratified into 3 groups based on the time elapsed between last initial treatment and repeat treatment: 25 to 36 weeks, 37 to 48 weeks, or > 48 weeks. Mean improvement since baseline was clinically significant (≥ 1 point) for all 3 groups, with a large majority of subjects treated with JUVEDERM® Ultra Plus injectable gel demonstrating improvement:

- 92% (59/64) at 25 to 36 weeks (6-9 months)
- 83% (20/24) at 37 to 48 weeks (9-12 months)
- 78% (18/23) beyond 48 weeks (beyond 1 year)

## **B.** Follow-up After Repeat Treatment

A subset of subjects enrolled in a prospective, multicenter study for follow-up after repeat treatment. Subjects were eligible for the follow-up study if they completed the pivotal study, indicated that they preferred JUVÉDERM® Ultra Plus injectable gel over the control device, and received repeat treatment between 24 and 36 weeks after their last treatment in the pivotal study. Subjects underwent repeat treatment with JUVEDERM® Ultra Plus injectable gel in both NLFs. Demographics for subjects enrolled in the repeat treatment extended follow-up study were similar to those in the pivotal study. Routine follow-up visits for safety and effectiveness occurred at 4, 12, 24, 36, and 48 weeks after the repeat treatment. The Investigator evaluated each subject for signs and symptoms of serious or unanticipated adverse events. The Investigator also evaluated the severity of the subject's NLFs using the validated 5-point (range 0 to 4) photographic NLF severity scale. The subject made independent self-assessments of NLF severity using the nonphotographic 5-point grading scale.

No serious or unanticipated adverse events were reported. The effectiveness results for repeat treatment with JUVÉDERM® Ultra Plus injectable gel based on the Investigator's assessment of NLF severity after repeat treatment are presented in Table 6.

Table 6. Follow-up After Repeat Treatment Effectiveness Summary Investigator's NLF Severity Scores

		JUVÉDERM® Ultra Plus N = 24		
	n <sup>a</sup>	NLF Severity <sup>b</sup>	Improvement Since Baseline <sup>b</sup>	
Baseline	24	2.7	-	
Pre-repeat Treatment	24	1.2	1.5	
Week 12	23	0.8	1.9	
Week 24	23	1.0	1.7	
Week 48	10	1.3	1.5	

<sup>&</sup>lt;sup>a</sup> Number of subject NLFs with data at baseline and the specified time point

Throughout the 48-week follow-up period, JUVÉDERM® Ultra Plus injectable gel provided a clinically significant improvement in NLF severity (≥ 1-point mean improvement) with a large majority of subjects treated with JUVÉDERM® Ultra Plus injectable gel demonstrating improvement at 24 weeks and beyond: 91% (21/23) at 24 weeks, and 90% (9/10) at 48 weeks (1 year).

b Number of subject NLFs with data at baseline and the specified time point

<sup>&</sup>lt;sup>c</sup>Mean score

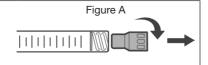
b Mean score

#### 9. INSTRUCTIONS FOR USE

## A. To Attach Needle to Syringe

# STEP 1: Remove tip cap

Hold syringe and pull tip cap off the syringe as shown in Figure A.



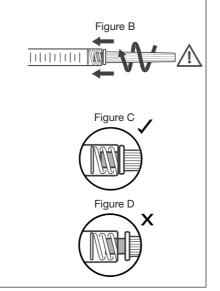
#### STEP 2: Insert needle

Hold the syringe body and firmly insert the hub of the needle (provided in the JUVEDERM® package) into the LUER-LOK® end of the syringe.

## STEP 3: Tighten the needle

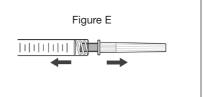
Tighten the needle by turning it firmly in a clockwise direction (see Figure B) until it is seated in the proper position as shown in Figure C.

NOTE: If the position of the needle cap is as shown in Figure D, it is not attached correctly. Continue to tighten until the needle is seated in the proper position.



## STEP 4: Remove the needle cap

Hold the syringe body in one hand and the needle cap in the other. Without twisting, pull in opposite directions to remove the needle cap as shown in Figure E.



#### **B.** Health Care Professional Instructions

- 1. JUVÉDERM® Ultra Plus injectable gel is a more highly crosslinked, robust formulation, injected using a 27-G needle for volumizing and correction of deeper folds and wrinkles. Prior to treatment with JUVÉDERM® Ultra Plus injectable gel, the patient's medical history should be obtained and the patient should be fully apprised of the indications, contraindications, warnings, precautions, treatment responses, adverse reactions, and method of administration. Patients also should be advised that supplemental "touch-up" implantations may be required to achieve and maintain maximum correction.
- The patient's soft-tissue deficiencies should be characterized with regard to etiology, distensibility, stress at the site, and depth of lesion. Depending on the type of skin, best results are obtained when the defect is readily distensible and correction can be visualized by manual manipulation (stretching) of the skin. Pretreatment photographs are recommended.
- 3. Topical or injectable anesthesia may be used to manage pain during and after injection.
- 4. After ensuring that the patient has thoroughly washed the treatment area with soap and water, the area should be swabbed with alcohol or other antiseptic. Prior to injecting JUVÉDERM® Ultra Plus injectable gel, depress the plunger rod until the product flows out of the needle.
- 5. The injection technique of JUVÉDERM® Ultra Plus injectable gel with regard to the angle and orientation of the bevel, the depth of injection, and the quantity administered may vary. A linear threading technique, serial puncture injections, or a combination of the two have been used to achieve optimal results. If JUVÉDERM® Ultra Plus injectable gel is injected too superficially, this may result in visible lumps and/or discoloration.
- 6. Inject JUVÉDERM® Ultra Plus injectable gel applying even pressure on the plunger rod while slowly pulling the needle backward. The wrinkle should be lifted and eliminated by the end of the injection. It is important that the injection is stopped just before the needle is pulled out of the skin to prevent material from leaking out or ending up too superficially in the skin.
- If the needle is blocked, do not increase the pressure on the plunger rod. Instead, stop the injection and replace the needle.
- The typical total volume of JUVÉDERM® Ultra Plus injectable gel to achieve optimal correction is 1.6 mL per treatment site. The typical volume of JUVÉDERM® Ultra Plus injectable gel to achieve optimal correction for repeat treatment is 0.7 mL per treatment site.

- Correct to 100% of the desired volume effect. Do not overcorrect. The degree and duration of the correction depend on the character of the defect treated, the tissue stress at the implant site, the depth of the implant in the tissue, and the injection technique. Markedly indurated defects may be difficult to correct.
- 10. If immediate blanching occurs, the injection should be stopped and the area massaged until it returns to a normal color. Blanching may represent a vessel occlusion. If normal skin coloring does not return, do not continue with the injection. Treat in accordance with American Society for Dermatologic Surgery guidelines, which include hyaluronidase injection.<sup>1</sup>
- 11. When injection is completed, the treated site should be gently massaged so that it conforms to the contour of the surrounding tissues. If overcorrection occurs, massage the area between your fingers or against an underlying superficial bone to obtain optimal results.
- 12. With patients who have localized swelling, the degree of correction is sometimes difficult to judge at the time of treatment. In these cases, it is better to invite the patient to a touch-up session after 1 to 2 weeks.
- 13. Patients may have mild to moderate injection site responses, which typically resolve in a few days. If the treated area is swollen immediately after the injection, an ice pack can be applied to the site for a short period.
- 14. After the initial treatment, an additional treatment of JUVÉDERM® Ultra Plus injectable gel (from 1 to 2 weeks later) may be necessary to achieve the desired level of correction. If the wrinkle needs further treatment, the same procedure should be repeated until a satisfactory result is obtained. The need for an additional treatment may vary from patient to patient and is dependent upon a variety of factors such as wrinkle severity, skin elasticity, and dermal thickness at the treatment site.
- 15. The health care professional should instruct the patient to promptly report to her/him any evidence of problems possibly associated with the use of JUVÉDERM® Ultra Plus injectable gel.

#### C. Patient Instructions

It is recommended that the following information be shared with patients:

- Within the first 24 hours, patients should avoid strenuous exercise, extensive sun or heat exposure, and alcoholic beverages. Exposure to any of the above may cause temporary redness, swelling, and/or itching at the injection sites.
- To report an adverse reaction, phone the Allergan Product Support Department, 1-877-345-5372.

#### 10. HOW SUPPLIED

JUVÉDERM® Ultra Plus injectable gel is supplied in individual treatment syringes with 27-G needles for single-patient use and ready for injection (implantation). The volume in each syringe is as stated on the syringe label and on the carton. The contents of the syringe are sterile and non-pyrogenic. Do not resterilize. Do not use if package is opened or damaged.

## 11. SHELF LIFE AND STORAGE

JUVÉDERM® Ultra Plus injectable gel must be used prior to the expiration date printed on the label.

Store at room temperature (up to 25°C/77°F). DO NOT FREEZE.

JUVÉDERM® Ultra Plus injectable gel has a clear appearance. In the event that a syringe contains material that is not clear, do not use the syringe; notify Allergan Product Support immediately at 1-877-345-5372.

To place an order, contact Allergan at 1-800-377-7790.



1-800-624-4261 Made in France

© 2016 Allergan. All rights reserved.
All trademarks are the property of their respective owners.
Patented. See: www.allergan.com/products/patent\_notices.

www.juvederm.com 05/2016 162054